ELPA 9

Item no.: 0090001



Time and light control Staircase time switches

Description

- Staircase time switch, electro-mechcanical
- 3 conductor connection and floor lighting, but without secondary switching (no longer permitted for new systems)
- Terminal layout same as ELPA 8
- No closed-circuit current consumption
- Toggle switch for permanent light ON
- Reliable due to synchronous motor drive
- Simplest possible time setting and direct delay time readout on absolute scale
- Precision mechanics and therefore exact switching period
- Very low sensitivity to interference



Technical data

	ELPA 9
Operating voltage	230 V AC
Frequency	50 Hz
Width	1 modules
Installation type	DIN rail
Stand-by consumption	~0 W
Glow lamp load	50 mA
Setting range time	1 – 7 min
Type of connection	3-way conductor
3/4-way conductors	Only 3-way conductor
Secondary switching	No
Type of contact	NO contact

	ELPA 9
Opening width	> 3 mm
Switching output	Not potential-free (230 V)
Incandescent/halogen lamp load	2300 W
Fluorescent lamp load (conventional) lead-lag circuit	2300 VA
Fluorescent lamp load (conventional) parallel-corrected	1300 VA 70 μF
Energy saving lamps	150 W
LED lamp < 2 W	30 W
LED lamp 2-8 W	300 W
LED lamp > 8 W	300 W

ELPA 9

Item no.: 0090001

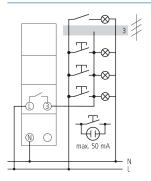


Technical data

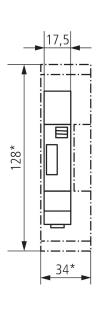
	ELPA 9
Fluorescent lamp load (electronic ballast)	600 W
Fluorescent lamp load (conventional) series-corrected	2300 VA
Switching capacity	6 AX at 230 V AC, $\cos \varphi = 0.3$, 16 A at 230 V AC, $\cos \varphi = 1$
Switch for permanent light	Toggle switch
Switch-off pre-warning	_

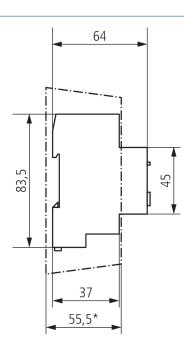
	ELPA 9
Multi-voltage input	-
Zero-cross switching	-
Housing and insulation material	High-temperature resistant, self- extinguishing thermoplastic
Ambient temperature	-10°C 50°C
Protection class	II
Type of protection	IP 20

Connection example



Scale drawings





ELPA 9

Item no.: 0090001



Accessories

Wall mounting kit 17,5 mm Item no.: 9070065



Front panel kit Item no.: 9070001

